

Grzegorz 'Greg' Pytel g.pytel@futurisk.com

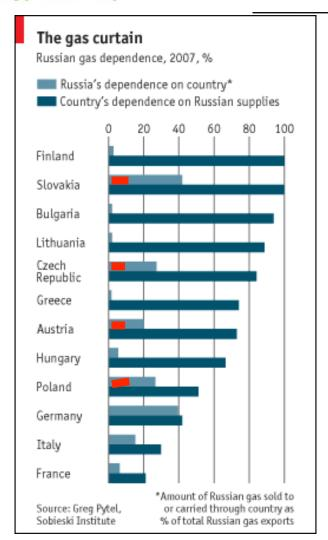
Europe: prospects of indigenous natural gas production

Gas dialogues

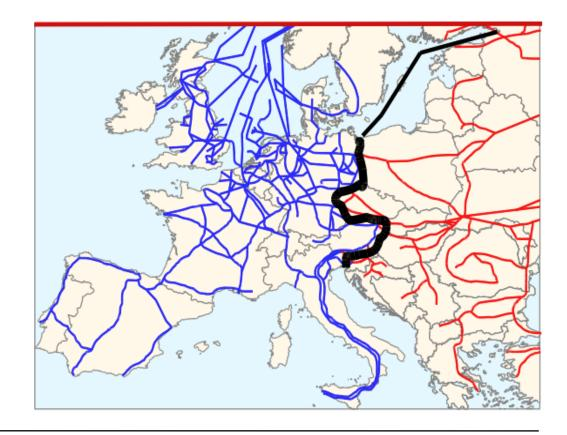
Ljubljana 24 October 2013



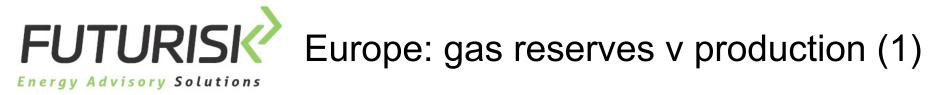
European pipelines – Gas Curtain



Dependence on Supplies v
Dependence on Transit



source: The Economist

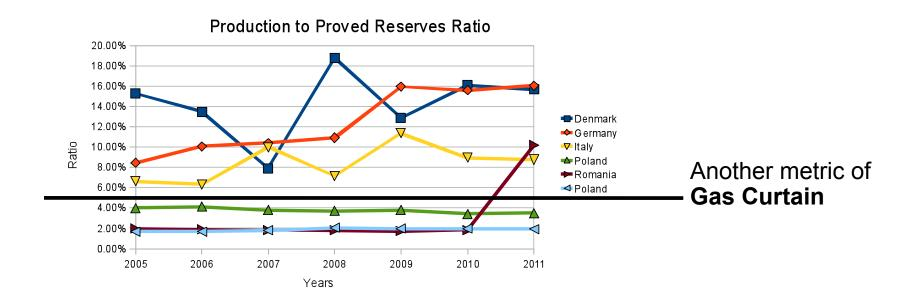


Country		2005	2006	2007	2008	2009	2010	2011
Denmark	Production	10.4	10.4	9.2	10.1	8.4	8.2	7.1
	Proved reserves	67.96	77.03	116.11	53.7	65.14	50.97	45.31
	P/PR Ratio	15.30%	13.50%	7.92%	18.81%	12.90%	16.09%	15.67%
Germany	Production	15.8	15.6	14.3	13	12.2	10.6	10
	Proved reserves	186.91	154.91	137.07	118.94	76.46	67.96	62.3
	P/PR Ratio	8.45%	10.07%	10.43%	10.93%	15.96%	15.60%	16.05%
Italy	Production	11.1	10.1	8.9	8.5	7.4	7.6	7.7
	Proved reserves	167.09	159.44	88.92	118.94	65.14	84.96	87.79
	P/PR Ratio	6.64%	6.33%	10.01%	7.15%	11.36%	8.95%	8.77%
Poland	Production	4.3	4.3	4.3	4.1	4.1	4.1	4.3
	Proved reserves	107.61	103.93	112.9	110.45	107.61	118.95	121.78
	P/PR Ratio	4.00%	4.14%	3.81%	3.71%	3.81%	3.45%	3.53%
Romania	Production	12.4	11.9	11.5	11.4	10.9	10.9	11
	Proved reserves	623.05	627.86	628.15	628.71	628.71	594.73	107.61
	P/PR Ratio	1.99%	1.90%	1.83%	1.81%	1.73%	1.83%	10.22%
Ukraine	Production	18.6	18.7	18.7	19	19.3	18.6	18.2
	Proved reserves	1104.5	1099.67	1026.33	923.25	982.72	934.57	934.57
	P/PR Ratio	1.68%	1.70%	1.82%	2.06%	1.96%	1.99%	1.95%



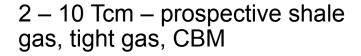
FUTURISK Europe: gas reserves v production (2)

	2005	2006	2007	2008	2009	2010	2011
Denmark	15.30%	13.50%	7.92%	18.81%	12.90%	16.09%	15.67%
Germany	8.45%	10.07%	10.43%	10.93%	15.96%	15.60%	16.05%
Italy	6.64%	6.33%	10.01%	7.15%	11.36%	8.95%	8.77%
Poland	4.00%	4.14%	3.81%	3.71%	3.81%	3.45%	3.53%
Romania	1.99%	1.90%	1.83%	1.81%	1.73%	1.83%	10.22%
Ukraine	1.68%	1.70%	1.82%	2.06%	1.96%	1.99%	1.95%





Example: gas in Poland



2 – 4 Tcm – prospective gas reserves below 3000m depth

99 bcm – proved (developed) CBM

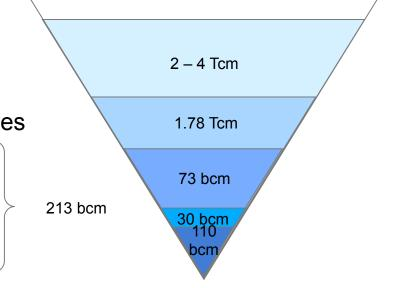
----- source: Ministry of Environment

1.78 (0.89 - 2.67) Tcm — prospective reserves

30 bcm – even further proved reserves

73 bcm – further proved reserves

110 bcm – proved (developed) reserves



2 - 10 Tcm

source: Polish Geological Institute

Until recently Poland never experienced exploration and development campaign on competitive basis (free market rules, modern technologies)



FUTURISK Poland: local gas production prospects

Local conditions:

- monopolistic setting
- the government unaccustomed to working with large private companies
- local conditions not settled

Companies

- do not understand local conditions
- do not understand they are not understood by the government

No significant production can be expected



Local conditions:

- strong pressure on climate change policies implementation
- focus on renewable energy
- local conditions not settled

Companies:

- understand local conditions
- strong service and technical background

No significant production can be expected



FUTURISK France: local gas production prospects

Local conditions:

- state controlled setting
- pressure on jobs and business development
- nuclear industry strong position

Companies:

- understand French way of doing business
- vibrant local industry market

Shale gas developments are likely to go ahead in form of a national project (like TGV or nuclear industry was developed)



FUTURISK The UK: local gas production prospects

Local conditions:

- politicians are learning and are committed
- pressure on jobs and business development
- significant experience on bureaucratic level of such developments
- questions about social acceptance

Companies:

- feel very comfortable in doing business
- competitive and open market for services

Shale gas developments are quite likely to go ahead in a similar as the North Sea in the past



FUTURISK Ukraine: local gas production prospects

Local conditions:

- excellent pipeline connections to Europe
- increasingly growing independent and opening new possibilities
- local big business sensing a great opportunity
- difficult local practices

Companies:

- sense great opportunities also
- find local conditions very challenging

It is really on the balance: huge incentives "for" but still much "against"



Supply pressure on Europe's markets

The UK (from the west):

- LNG hub for European supplies
- prospect of the local production back to high levels
- the City's trading experience and flexible market approach

France (in the middle):

- balancing exporter
- looking to improve trade balance

Ukraine (from the east):

- potential big supplies on the European markets
- above ground challenges

High uncertainty in terms of scale Medium to low probability high production scenarios



QUESTIONS?

Grzegorz 'Greg' Pytel g.pytel@futurisk.com